

EUROPEAN PHENOLOGY CAMPAIGN WEBINAR

Welcome to the Spring Campaign

Learn all you need to know about the 2023 Spring Tree Campaign plans. Discover green-up and carbon activities and tree height measurements.

15 February 2023

Lenka Kleger, Europe and Eurasia Region Coordination Office





2023 Spring Tree/Phenology Campaign

February → June

Registration by February 20

Campaign aims

- Exploring trees and their change over spring
- Learning about the place, where they grow
- Meaningful time outdoors
- Sharing and cooperation
- Data as a source of information for schools projects and scientists





2023 Spring Phenology Campaign

Activities

- Green-up (5)
- Carbon Cycle (4)
- Tree height (1)
- Trees and urban heat island (1)

All activities are voluntary.
Let us know, how it goes!

Communication

- Newsletter
- Discussion forum
- Webinars

Award for active participation

- Certificate
- Badges for cooperation and data entry







Green-up activities



Activity 1 – My Tree

- Find a suitable tree
 - Close
 - Low branch
 - Not shaded, watered, fertilized
- Describe the tree and the site where it grows
- Take pictures with GrowApp
- Share pictures of your tree without leaves at the discussion forum




Activity 2 – Look at the Buds

- Select and sign a branch and 4 buds
- Observe them 2 times a week
- Record the observations into the Tree and Shrub Green-Up Data Sheet
- If you have an Atmosphere site nearby, keep recording temperature and precipitation data
- Share date of budburst



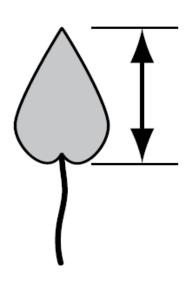
		Tree and Shrub Green-Up				
Leaf 1 (dormant, swelling, budburst, leaf length (mm))	Leaf 2 (dormant, swelling, budburst, leaf length (mm))	Leaf 3 (dormant, swelling, budburst, leaf length (mm))	Leaf 4 (dormant, swelling, budburst, leaf length (mm))	Data entry		
	(dormant, swelling, budburst, leaf	(dormant, swelling, budburst, leaf budburst, leaf	(dormant, swelling, swelling, budburst, leaf budburst, leaf budburst, leaf	(dormant, swelling, swelling, swelling, budburst, leaf budburst, leaf budburst, leaf budburst, leaf		






Activity 3 – First Leaves

- Budburst (= you can see the tip of green leaf) record to your data sheet
- Measure the length of a leaf that grows from the bud
- Measure the leaf without the stem
- Continue twice a week until your leaves stops growing









Activity 4 – My Green Up Data

- Upload your green up data to globe.gov website
 - Login to your GLOBE account
 - Data collected at Activities 1, 2 and 3.
- Try GLOBE Visualization tool
 - See the data on world map
 - Draw and share a graph with your data
- Compare your data
 - with another school
 - to your data from previous years


Data guide and webinars at the website.





Activity 5 – Green Color Scale

- Enjoy time outdoors
- Collect a variety of green leaves
- Create a scale, palette ...





GrowApp

- Easy to use mobile application
 for Android / for iPhone
- Time lapse videos
- Use # to describe tree species and your school







How tall is my tree?

Get to know your tree better - measure its height using

- a hand-made clinometer easy to do using attached worksheet
- ➤ GLOBE Observer App: https://observer.globe.gov/





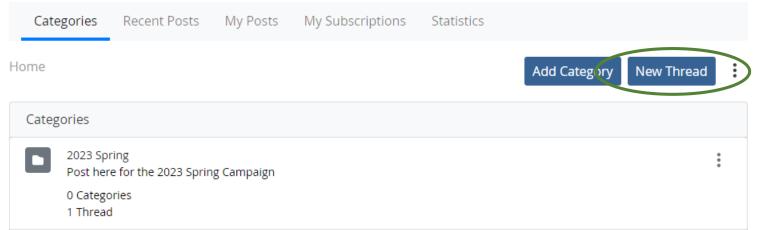


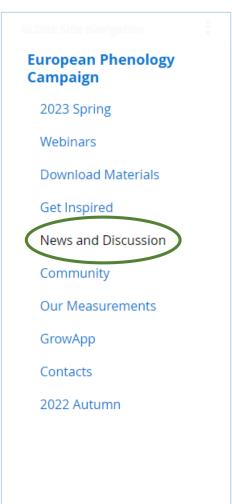
Discussion Forum

Share your pictures and results

How to do it?

- Sign in to GLOBE account
- European Phenology Campaign > News and discussion
- Choose "2023 Spring"
- Publish your post
- Add pictures







Collaboration group

- International groups of 2-4 schools
 - Exchange of data and pictures by e-mail
 - Communication via ZOOM / Skype...
 - Student research projects
 - Practicing language skills

Let us know, how your cooperation is going!





Webinars

30 March at 3pm CET



31 May at 2pm CET



Trees Around the GLOBE Student Research Campaign – invitations to webinars

• Campaign website: https://www.globe.gov/web/trees-around-the-globe/overview/webinars



Thank you!

Lenka Kleger, lenka.kleger@terezanet.cz

www.globe.gov/web/european-phenology-campaign





