# **Recycling Ocean Debris PET bottles as Partial Replacement of** Fine Aggregate on Concrete

### Abstract

The researcher conducted this experiment to see if it was possible to substitute part of the fine aggregate in concrete with shredded PET plastic to provide a safe and eco friendly way of disposing the plastic. The researcher used a scale to measure the correct amount of fine aggregate that had to be substituted with PET. The researcher decided to substitute -1%, -4% and -8% of the fine aggregate in the samples and a control sample was also made to compare the results. In other experiments conducted the researcher concluded that when the PET substitute was over 4% the compressive strength would decree. The researcher prepared the concrete mixes and poured the mixes one third of the way and poked it with a metal bar 25 to make sure all the spaces were filled and there were no air bubbles and repeated until the mold was filled completely. After the concrete cured for 24 hours, they were submerged in water for 28 days. The samples can be tested at 7 days and 28 days. In this case the researcher decided to test the samples at 28 days. After the 28 days the samples were taken to a testing and ground research center. Then the concrete was submitted to a compressive strength test to see how much the samples would resist before braking. Finally, the researcher took notes of the results in the computer and packed every sample in identified bags.

# Introduction

It is very important to find more sustainable ingredients to be used as aggregates in concrete to make it more eco

#### weigh the sand with a scale and substitute the create the mixture and Collect materials respective amount for each pour in its correspondent sample with the shredded identified molds PET When the 28 days have set the molds to cure for passed, they were removed the researchers took notes 24 hours before from the water and and got the samples in submerging them in water subjected to compressive identified bags for 28 days strength tests

Methodology

friendly (Ajamu, Ige and Oyinkanola, 2018). In this experiment "Both plastic bottles and bags showed some potential to be used as a partial replacement of coarse aggregate in the concrete mix." (Adela, Berhane, Gobena, 2020). The immense amount of plastic waste pollution in our planet has become a daunting challenge to overcome. At the same time "concrete is one of many versatile construction materials. Seeking aggregates for concrete and sustainability of the construction industry is very essential" (Kolhapure, et. at., 2018). The main objective of this investigation was to contribute with a solution to the plastic contamination crisis in a useful way. "The slow degradation property of waste polymer materials causes a waste disposal crisis from environmental viewpoint, but it may appear to be valuable property as constructional material and could be an important answer to this environmental emergency (Rahman, Mahi and Chowdhury, 2013). Previous studies have substituted in part the fine aggregates in concrete with PET plastic fibers with some success (Awoyera and Adesina, 2020; Safinia and Alkalbani, 2016). It is observed that replacement of sand by shredded pieces of PET plastic bottles waste improved the compressive strength unto 5% replacement by about 25% along with improvement in split tensile and flexural strengths (Kolhapure, Chavan, Irshad, Amar, Patel, p.1259, 2018).



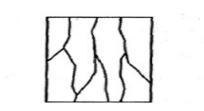




*Figure 5.* Concrete mix

*Figure 3.* substituting fine aggregate






Type 2 Well-formed cone on one end, vertical cracks running Columnar vertical cracking through both ends, no well through caps, no well-



ormed cone



Type 6 Similar to Type 5 but end of cylinder is pointed

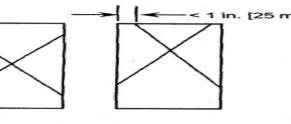
*Figure 2.* Image of reference retrieved from: https://owlcation.com/humanities/ASTM-C39-Compressive-Strength-of-Concrete-Cylinders

# Materials

- Portland cement amount to be determined
- Coarse aggregates (grabble) amount to be determined
- Fine Aggregate (river sand)- amount to be determined
- Tap water- amount to be determined
- shredded ocean collected PET bottles
- 1 shovel
- recycled cardboard for use as a protective surface
- water hose
- 2 five-gallon buckets
- Several cylinder molds (one for each sample)
- Compressive strength measuring machine
- Shredded PET plastic
- Metal bar
- with concrete Electric drill mixing attachment

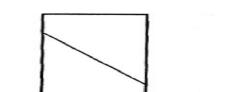



Figure 1. Materials



Type 1 Reasonably well-formed cones on both ends, less than 1 in. [25 mm] of cracking through caps

tap with hammer to distinguish from Type





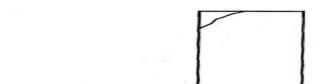


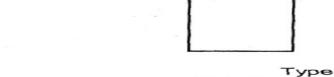


















| Table 1. PSI and Rupture result per concrete specimen |         |        |      |
|---|---------|--------|------|
| Specimen  | Rupture | Result | PSI  |
| Control (1)   | 2       | 14653  | 1165 |
| Control (2)   | 3       | 21277  | 1692 |
| -1% (1)   | 3       | 5695   | 453  |
| -1% (2)   | 3       | 7676   | 610  |
| -4% (1)   | 3       | 10532  | 837  |
| -4% (2)   | 3       | 14148  | 1125 |
| -8% (1)   | 2       | 3473   | 276  |
| -8% (2)   | 3       | 529    | 42   |













*Figure 10.* Testing the concrete sample

*Figure 11.* Testing the concrete sample

*Figure 12.* Testing the concrete sample

## References

Adela, S., Berhane, M. & Gobena B. (2020). Plastic Wastes as a Raw Material in the Concrete Mix: An Alternative Approach to Manage Plastic Wastes in Developing Countries. International Journal of Waste Resources, Vol. 10, Issue 3. 1-7

Ajamu S.O., Ige J.A., Oyinkanola T.M. (2018). Effect of Waste (PET) Bottle Fibers on the Properties of Concrete. IMPACT: International Journal of Research in Engineering & Technology, Vol.6, Issue 9. 1-8

*Figure 6.* After curing time blocks

*Figure 7.* Testing the concrete

*Figure 8.* Testing the concrete

Figure 9. Testing the concrete

## **Conclusion and Recommendation**

Awoyera P.O., Adesina A. (2020) Plastic wastes to construction products: Status, limitations and future perspective. Elsevier, 12(2020). 1-10

The hypothesis was rejected because the results of the investigation were not the expected ny regulations to confirm that PET plastic could be used as the replacement for the fine aggregate in a concrete mixture with the proportions used. During the experiment, the concrete formula used was a proportion of 1: 2: 3: (cement: fine aggregate: coarse aggregate) and <sup>3</sup>/<sub>4</sub> parts of water. The researcher recommend repeat the experiment using different proportions, in order to get more precise results, and determine if it is possible top use shredded PET plastics as a substitute for the fine

aggregate.

Credits: All graphs, tables and photographs were created and/or taken by the researcher. (2020 - 2021)

Kolhapure B.K., Chavan, A., Irshad A., Amar B., Patel H. (2018) Eco-Friendly Concrete By Partial **Replacement of Sand by Shredded Pieces of Plastic Bottles. International** 

Rahman M.M., Mahi M.A., Chowdhury T.U. (2013). Utilization of waste PET bottles as aggregate in masonry mortar. International Journal of Engineering Research & Technology, Vol. 2, Issue 11

Safinia, S., & Alkalbani, A. (2016). Use of Recycled Plastic Water Bottles in Concrete Blocks. Procedia Engineering, 164, 214-221. doi: 10.1016/j.proeng.2016.11.612